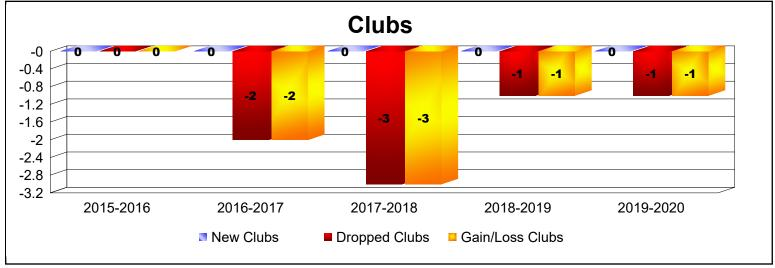
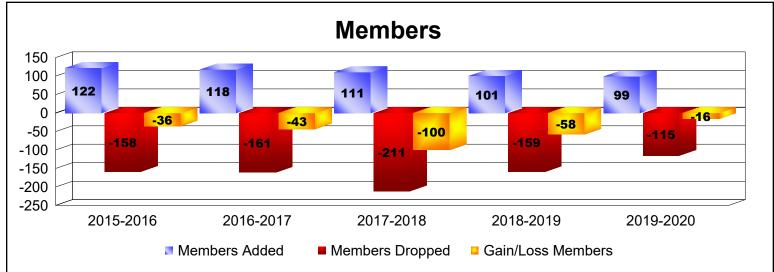
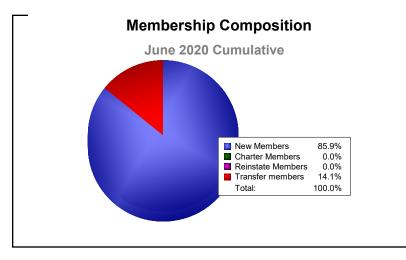
District 106 C

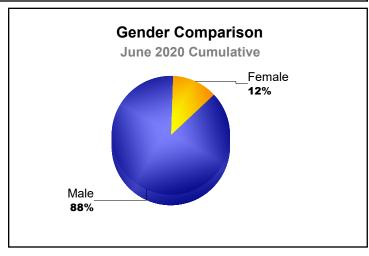
As of June 2020 Cumulative

Year	New Clubs	Dropped Clubs	Gain/ Loss Clubs	New Members	Charter Members	Reinstate Members	Transfer Members	Total Member Added	Total Members Dropped	Gain/ Loss Members
2015-2016	0	0	0	113	0	2	7	122	-158	-36
2016-2017	0	-2	-2	113	0	1	4	118	-161	-43
2017-2018	0	-3	-3	88	4	0	19	111	-211	-100
2018-2019	0	-1	-1	89	1	3	8	101	-159	-58
2019-2020	0	-1	-1	85	0	0	14	99	-115	-16
Average	0	-1	-1	98	1	1	10	110	-161	-51









MBR0065 Page 1 of 1 7/7/2020 3:42:45AM